BRP-Powertrain CHASSIS APPROVAL FORM



Manufacturer	BRM
Chassis model	GPM66 DD2
Category	ROTAX MAX Challenge, 125 MAX DD2 class
Validity of approval	without limitation
Date of approval by BRP-ROTAX	2011 04 15

Technical definiton of the frame	
Built according to CIK regualtions for short circuits karts	

Technical definition of the components of the chassis		
Brake system:	Designed according to CIK rules for shifter classes.	
	A brake system with a valid CIK Homologation must be used.	
Bodywork:	Designed according to CIK rules for short circuit karts.	
	A bodywork with a valid CIK Homologation must be used.	
Rear Tire Protection System:	tem: For the participation at national or internatioinal ROTAX MAX	
-	Challenge race, the ROTAX Rear Tire Protection System must be used.	

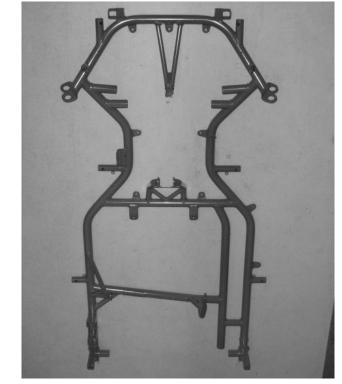




Photo from above of the frame	Photo of the identification plate of the frame with the
(without any monted part)	name of the chassis model.

Technical description	Dimensions	<u>Tolerance</u>
Outer diameter of the main tubes (without painting)	32 mm	+/- 0,5 mm
Rear width of main tubes (center line to center line)	608 mm	+/- 5,0 mm
Distance of the rear two main tubes on the right side (center	92 mm	+/- 0,5 mm
line to center line)		
Wheelbase	1040 mm	+/- 5,0 mm

Technical description	Figure
Number of adjustable/removeable stabilizers at the frame	3


BRP-Powertrain CHASSIS APPROVAL FORM





Photo from above of the frame with the section of the engine mount

Photo from above of the frame with the section of the two supports for the exhaust system






Photo of the frame with the section of the support for the fuel pump (fuel pump mounted)

Photo of the frame from the side with the section of the supports for the radiator (radiator mounted)

BRP-Powertrain CHASSIS APPROVAL FORM





Photo from the steering column with the section with the knurling for the steering wheel hub (knurling according to DIN 82 - RAA1).

Photo from above of the frame with the section of the two supports for the RTPS (Rear Tire Protection System)





Photo of the frame from the side with the section of the support for the RTPS (Rear Tire Protection System)

Photo of the frame from the back with the section of the support for the RTPS (Rear Tire Protection System)